SURE-TRAG. By Novae*

SMART - CONFIDENT - PROVEN











THE TRAILER BOOK





SMART









all_valley_express #TrailerTuesday moving some yard art to its new homes. The hydraulic tail and winch make it a breeze to load old dead equipment @suretractrailers

Photo Provided By user @all_valley_express





CONFIDENT









forgedconstruction After towing with Sure-Trac it was obvious that this was the trailer for me. The combination of reasonable price, exceptional build quality, and towing confidence made purchasing a Sure-Trac an easy decision. A decision I'm very happy with to this day. @suretractrailers

Photo Provided By user @forgedconstruction





PROVEN









envision_landscape_solutions Between the time spent unloading, the ability to bring far more material to and from a site, as well as expanding our offerings, this trailer has more than paid for itself @suretractrailers

Photo Provided By user @envision_landscape_solutions

04 LANDSCAPE AND UTILITY

Tube Top Utility Tube Top ATV Tube Top 3-Board High Side Steel High Side

08 CAR HAULERS

C-Channel Steel Deck Tilt Bed Manual and Electric

12 HYDRAULIC DUMP

Utility Low Profile Homeowner SD Low Profile SD Deckover HD Low Profile

HD Low Profile w/ 4' Sides

HD Low Profile Tri-Axle

HD Deckover w/ Fold-Down Sides

HD Tandem Dual

20 EQUIPMENT

Implement
Full Width Implement
Universal Ramp Implement
Skid Steer
HD Equipment
Single Axle Tilt Bed
Tilt Bed Equipment

26 DECKOVER

SD Flatbed SD Beavertail HD Low Profile Beavertail Bumper Pull and Gooseneck HD Low Profile Power Tilt HD Low Profile w/ Hydraulic Beavertail Air Brake Low Profile Flatbed

32 ENCLOSED

Pro Series Wedge Cargo
Pro Series Round Top Cargo
Moto Pro Wedge and Bullnose
Pro Series Wedge Car Hauler
Pro Series Round Top Car Hauler
Racing Pro Bullnose Car Hauler
Contractor Pro
Landscape Pro

LANDSCAPE and UTILITY TRAILERS

SURE-TRAC offers a wide variety of Landscape and Utility Trailers to meet your demands. Whether you're looking to tackle weekend chores, enjoy a weekend of fun, or benefit your commercial business, we have a trailer to handle the task. Containing features like Self-Retained Gate Pins, Set-Back Jack, Fold-Flat HD Ramp Gate with Spring-Assist, and Enclosed Wiring, SURE-TRAC Landscape and Utility Trailers are widely respected for having the best features and fit and finish in the industry.

- TUBE TOP UTILITY
- TUBE TOP ATV
- TUBE TOP 3-BOARD HIGH SIDE
- STEEL HIGH SIDE









SURE-TRAC DIFFERENCE LANDSCAPE AND UTILITY TRAILERS



Enclosed to protect your electrical wires in the harshest elements.



Conveniently located so you can safely lower your tailgate without hitting the jack.



Spring-Assistance allows you to lower and raise the gate with less effort.



With no loose components, your pins are always where you need them.



HD square tube construction offers proven durability and easily folds flat to reduce air resistance.

TUBE TOP

Utility Trailer



FEATURES

Radial Tires
Easy Lube Hubs
2K Zinc Plated Set-Back Jack
2" x 2" Heavy Tube Top Rail for Structural Rigidity
Tube Uprights
Tread Plate Fenders

Fread Plate Fenders
Spare Tire Carrier
Bead Blasted, Iron Phosphate Washed
Powder Coat Finish
Fold-Flat Ramp Gate with Handle

Spring-Assisted Rear Ramp Gate Self-Retained Gate Pins Pressure Treated 2" x 6" Decking Front and Rear Board Retainers Wiring Enclosed In Tubular Steel

All LED Lighting



Gate Upgrades Wheel Upgrades Color Options Additional Sizes Available



404
4.60
1111
·
1111
Tube Ten Deil en
Tube Top Rail and

Size	GVWR	Curb Weight	Payload	Deck Length	Deck Width
SA 5' x 10'	2990	960	2030	120"	61.5"
SA 6' x 10'	2990	990	2000	120"	71.5"
SA 6' x 12'	2990	1115	1875	144"	71.5
SA 7' x 12'	2990	1300	1690	144"	81.5"
TA 7' x 14'	7000	1700	5300	168"	81.5"
TA 7' x 16' 7K 10K	7000 9900	1820 2530	5180 7370	192"	81.5"

More details available at sure-trac.com

TUBE TOP ATV

Utility Trailer



FEATURES

Radial Tires Easy Lube Hubs 2K Zinc Plated Set-Back Jack

2" x 2" Heavy Tube Top Rail for Structural Rigidity

Tube Uprights
Tread Plate Fenders

Stake Pockets

Spare Tire Carrier

Bead Blasted, Iron Phosphate Washed

Powder Coat Finish Fold-Flat Ramp Gate with Handle

Spring-Assisted Rear Ramp Gate

Self-Retained Gate Pins Front and Rear Board Retainers

Wiring Enclosed in Tubular Steel Pressure Treated 2" x 6" Decking

All LED Lighting

5' Fabricated Steel Ramps (Side Storing)

OPTIONS

Gate Upgrades
Wheel Upgrades
Color Options

Additional Sizes Available

Contact Local Dealer For More Options





Size	GVWR	Curb Weight	Payload	Deck Length	Deck Width
SA 6' x 12'	2990	1320	1670	144"	71.5′
SA 7' x 12'	2990	1370	1620	144"	71.5"
SA 7' x 14'	2990	1450	1540	168"	81.5"
TA 7' x 14'	7000	1740	5260	168"	81.5"
TA 7' x 16'	7000	1910	5090	192"	81.5"

TUBE TOP 3-BOARD HIGH SIDE

Utility Trailer



FEATURES

Radial Tires
Radial Tires
Easy Lube Hubs
2K Zinc Plated Set-Back Jack
2" x 2" Heavy Tube Top Rail for Structural Rigidity
Tube Uprights
Tread Plate Fenders
Spare Tire Carrier
(4) 1/2" D-Rings

Bead Blasted, Iron Phosphate Washed Powder Coat Finish Fold-Flat Ramp Gate with Handle Spring-Assisted Rear Ramp Gate Self-Retained Gate Pins Pressure Treated 2" x 6" Decking Front and Rear Board Retainers

5/4 Treated Lumber Sides and Front All LED Lighting Wiring Enclosed in Tubular Steel



Fold-Flat HD Ramp Gate

OPTIONS

Gate Upgrades
Wheel Upgrades
Color Options
Additional Sizes Available
Contact Local Dealer For More Options



Size	GVWR	Curb Weight	Payload	Deck Length	Deck Width
SA 5' x 8'	2990	990	2000	96"	59.5"
SA 5' x 10'	2990	1170	1820	120"	59.5"
SA 6' x 10'	2990	1230	1760	120"	69.5"
SA 6' x 12'	2990	1300	1690	144"	69.5"
SA 7' x 12'	2990	1430	1560	144"	79.5"
TA 7' x 16'	7000	2210	4790	192"	79.5"

More details available at sure-trac.com

STEEL HIGH SIDE

Utility Trailer



FEATURES

Radial Tires Easy Lube Hubs 2K Zinc Plated Set-Back Jack 13" Solid Sides with 4" Tie-Down Rail (4) 1/2" D-Rings (Single Axle) (6) 1/2" D-Rings (Tandem Axle) Tread Plate Fenders Spare Tire Carrier Gusseted Corners Bead Blasted, Iron Phosphate Washed Powder Coat Finish Fold-Flat Ramp Gate with Handle Spring-Assisted Rear Ramp Gate Self-Retained Gate Pins Pressure Treated 2" x 6" Decking Front and Rear Board Retainers

Wiring Enclosed In Tubular Steel

All LED Lighting



OPTIONS

Gate Upgrades
Wheel Upgrades
Color Options
Additional Sizes Available
Contact Local Dealer For More Options



Size	GVWR	Curb Weight	Payload	Deck Length	Deck Width
SA 5' x 8'	2990	980	2010	96"	61.5"
SA 5' x 10'	2990	1060	1930	120"	61.5"
SA 6' x 10'	2990	1110	1880	120"	71.5"
SA 6' x 12'	2990	1230	1760	144"	71.5"
SA 7' x 12'	2990	1380	1610	144"	81.5"
TA 7' x 16'	7000	1950	5050	192"	81.5"

CAR HAULER TRAILERS

Whether you are pulling your stock car to the racetrack, transporting a car across the country, or winching up your project car, **SURE-TRAC** Car Haulers are the confident choice. Fully equipped with convenient features such as D-Rings, Stake Pockets, and Rub Rail that provide accessible tie-down points to properly secure your vehicle. Check out our full list of options to customize your car hauler.

- C-CHANNEL CAR HAULER
- STEEL DECK CAR HAULER
- TILT BED CAR HAULER MANUAL AND ELECTRIC









SURE-TRAC DIFFERENCE CAR HAULERS



Easily add on to your trailer to securely store necessary equipment.



Provides a simple option for safe and convenient loading.



Convenient storage for carrying a spare tire.



Provides optimal clearance for car doors, allowing easier exit and entry to vehicle. *Driver's Side Fender



Convenient access without the strain.

C-CHANNEL

Car Hauler



FEATURES

15" Radial Tires Easy Lube Hubs **Dual Brake Axles** Sealed Brake Connections Set-Back Jack 2-5/16" A-Frame Coupler C-Channel Full Wrap Tongue HD Tube Bulkhead Spare Tire Carrier (4) 1/2" D-Rings HD Tread Plate Fenders 82" Between Fenders 2' Tread Plate Beavertail Stake Pockets Bead Blasted, Iron Phosphate Washed Powder Coat Finish Slide-In 5' Fabricated Ramps Pressure Treated 2" x 6" Decking

EverLink™ Wiring Harness

All LED Lighting

7-Way RV-Style Electrical Plug



OPTIONS

Adjustable Coupler Removable Fenders Drop-In Toolbox Aluminum Wheels Color Options Additional Sizes Available Contact Local Dealer For More Options



				Deck Length	
Size	GVWR	Curb Weight	Payload	(Flat Deck)	Deck Width
7' x 14' + 2'	7000	1940	5060	168"	82"
7' x 16' + 2'	7000	2085	4915	192"	82"
7' x 18' + 2'	7000	2200	4800	216"	82"
7' x 16' + 2'	9900	2380	7520	192"	82"
7' x 18' + 2'	9900	2550	7350	216"	82"

More details available at sure-trac.com

STEEL DECK

Car Hauler



FEATURES

15" Radial Tires Aluminum Wheels Easy Lube Hubs **Dual Brake Axles** Sealed Brake Connections Tube Main Frame Tubular Full Wrapped Tongue Aerodynamic HD Steel Bulkhead Stake Pockets and Rub Rail (4) 1/2" D-Rings 2-5/16" A-Frame Coupler Set-Back Jack Spare Tire Carrier HD Tear Drop Tread Plate Fenders Removable Fender (Driver's Side) 82" Between Fenders Bead Blasted, Iron Phosphate Washed Powder Coat Finish 7-Way RV-Style Electrical Plug EverLink™ Wiring Harness All LED Lighting

Slide-In 5' Fabricated Ramps

4' Beavertail



OPTIONS

Adjustable Coupler Additional D-Rings Drop-In Toolbox Color Options Additional Sizes Available Contact Local Dealer For More Options



Size	GVWR	Curb Weight	Payload	Deck Length (Flat Deck)	Deck Width
7' x 14' + 4'	7000	1940	5060	168"	82"
7' x 16' + 4'	7000	2085	4915	192"	82"
7' x 14' + 4'	9900	2240	7660	168"	82"
7' x 16' + 4'	9900	2320	7580	192"	82"

TILT BED

Car Hauler | Manual



FEATURES

15" Radial Tires
Easy Lube Hubs
Dual Brake Axles
Sealed Brake Connections
2-5/16" A-Frame Coupler
7K Set-Back Bolt-On Jack, Drop Leg
C-Channel Main Frame
Full Wrapped Tongue
HD Bulkhead
Stake Pockets

(4) 1/2" D-Rings HD Tread Plate Fenders

Removable Fender (Driver's Side)

82" Between Fenders Spare Tire Carrier

Bead Blasted, Iron Phosphate Washed Powder Coat Finish 2" x 6" Pressure Treated Decking

7-Way RV-Style Electrical Plug Everlink™ Wiring Harness All LED Lighting



OPTIONS

Additional D-Rings Winch Mount Plate Aluminum Wheels Color Options



Color Options			
Contact Local	Dealer	For More	Options

Size	GVWR	Curb Weight	Payload	Deck Length	Deck Width
7′ x 18′	7000	2110	4890	216"	82"
7' x 20'	7000	2190	4810	240"	82"
7′ x 18′	9900	2180	7720	216"	82"
7' x 20'	9900	2255	7645	240"	82"

More details available at sure-trac.com

TILT BED Car Hauler | Electric



FEATURES

15" Radial Tires Easy Lube Hubs Dual Brake Axles Sealed Brake Connections 2-5/16" A-Frame Coupler 7K Set-Back Bolt-On Jack, Drop Leg C-Channel Main Frame Full Wrapped Tongue HD Bulkhead Stake Pockets (4) 1/2" D-Rings HD Tread Plate Fenders Removable Fender (Driver's Side) 82" Between Fenders Spare Tire Carrier Bead Blasted, Iron Phosphate Washed Powder Coat Finish 2" x 6" Pressure Treated Decking 7-Way RV-Style Electrical Plug Everlink™ Wiring Harness Power-Up, Power-Down Hydraulics

Deep Cycle Battery

All LED Lighting

Tongue Mounted HD Control Box



OPTIONS

Battery Charger Winch Mount Plate Aluminum Wheels Wireless Remote Control Color Options SURE-TRAC

Contact Local Dealer For More Options

Size	GVWR	Curb Weight	Payload	Deck Length	Deck Width
7′ x 18′	9900	2210	7690	216"	82"
7' x 20'	9900	2260	7640	240"	82"

HYDRAULIC DUMP TRAILERS


Offering best-in-class payload capacity and dependability, **SURE-TRAC**Dump Trailers are the smart choice and offer the widest variety of models in the industry. Whether you are looking to spruce up your property or tackle commercial clean-ups, we offer a dump trailer to help you successfully complete any job.

- UTILITY DUMP
- LOW PROFILE HOMEOWNER DUMP
- SD LOW PROFILE DUMP
- SD DECKOVER DUMP
- HD LOW PROFILE DUMP
- HD LOW PROFILE DUMP w/ 4' SIDES
- HD LOW PROFILE TRI-AXLE DUMP
- HD DECKOVER DUMP w/ FOLD-DOWN SIDES
- HD TANDEM DUAL DUMP









SURE-TRAC DIFFERENCE HYDRAULIC DUMPS *Features Based on HD Models



Evenly distribute your load with the spreader option or open the barn doors for easy access.



Secure storage for your tools while on the job or while sitting outside.



Easy access to charge your battery.



A smooth and sleek appeal that provides more structural support.



Secure loose materials for a safer transport.

UTILITY Dump Trailer



FEATURES

10" Radial Tires, 20.5 x 8 x 10 LRE, 5 Lug, Silver Low Profile Deckover with 10" Wheels 3500 lb. Spring Axle Easy Lube Hubs 2K Swivel Jack w/ Caster Welded Tubular Steel Main Frame Detachable Tongue 2" A-Frame Ball Coupler

Removable Front and Rear Panels Serve as Ramps Ramps include Anti-Skid Finish

Integrated Side Body Stiffening System

(4) 1/2" D-Rings 12" Tall Sides

Bead Blasted, Iron Phosphate Washed

Powder Coat Finish Protected Remote Holder 4-Pole Electrical Plug

Deep Cycle Battery All LED Lighting



Wireless Remote Control Battery Charger, 110V Mesh Tarp Color Options **Contact Local Dealer For More Options**



Size	GVWR	Curb Weight	Payload	Bed Length	Bed Width
4.5′ x 8′	2990	940	2050	100"	54"

More details available at sure-trac.com

LOW PROFILE HOMEOWNER

Dump Trailer



FEATURES

15" Radial Tires Easy Lube Hubs All-Wheel Brakes Sealed Brake Connections 2K Zinc Plated Coupler Mounted Jack Welded Tubular Steel Main Frame Integrated Side Body Stiffening System Stake Pockets (5) 1/2" D-Rings Integrated Tarp Mount Spare Tire Carrier **HD Tread Plate Fenders** Tongue Mounted HD Control Box Rear Barn Doors with Cambar Bead Blasted, Iron Phosphate Washed

Powder Coat Finish

All LED Lighting

EverLink™ Wiring Harness

7-Way RV-Style Electrical Plug

Deep Cycle Marine Grade Battery



OPTIONS

Mesh Tarp Additional D-Rings Wireless Remote Control 5' Landscape Gate Color Options **Contact Local Dealer For More Options**



Barn	Doors	

Size	GVWR	Curb Weight	Payload	Bed Length	Bed Width
SA 5' x 8'	5000	1520	3480	96"	62"
TA 5' x 10'	7000	1860	5140	120"	62"

SD LOW PROFILE

Dump Trailer



FEATURES

15" Radial Tires
Easy Lube Hubs
Straight Axles
All-Wheel Brakes
Sealed Brake Connections
2-5/16" A-Frame Coupler
2K Zinc Plated Coupler Mounted Jack (7K)
7K Set-Back Jack (10K)
Welded Tubular Steel Main Frame
Integrated Side Body Stiffening System
Spare Tire Carrier

Stake Pockets

Ramps

Integrated Tarp Mount HD Tread Plate Fenders

Combo Barn Door Spreader Gate with Camber (5) 1/2" D-Rings

Tongue Mounted HD Control Box Bead Blasted, Iron Phosphate Washed Powder Coat Finish

Deep Cycle Marine Grade Battery EverLink™ Wiring Harness 7-Way RV-Style Electrical Plug

All LED Lighting



OPTIONS

Additional D-Rings
Rear Trailer Support Jacks
Wireless Remote Control
Battery Charger, 110V
Aluminum Wheels
Mesh Tarp
Color Options
Contact Local Dealer For More Options



Size	GVWR	Curb Weight	Payload	Bed Length	Bed Width
6' x 10'	7000	2785	4215	120"	72"
6' x 10'	9900	2950	6950	120"	72"
6' x 12'	9900	3100	6800	144"	72"

More details available at sure-trac.com

SD DECKOVER

Dump Trailer



FEATURES

15" Radial Tires

Straight Axles
Easy Lube Hubs
Sealed Brake Connections
All-Wheel Brakes
Welded Tubular Steel Main Frame
Integrated Side Body Stiffening System
2-5/16" A-Frame Coupler
2K Zinc Plated Coupler Mounted Jack
Spare Tire Carrier
Stake Pockets
(5) 1/2" D-Rings
Tongue Mounted HD Control Box
Integrated Tarp Mount
Spreader/Pick-Up Style Gate
Bead Blasted, Iron Phosphate Washed
Powder Coat Finish
Deep Cycle Marine Grade Battery

Powder Coat Finish
Deep Cycle Marine Grade Battery
Everlink™ Wiring Harness
7-Way RV-Style Electrical Plug
All LED Lighting



OPTIONS

Additional D-Rings
Mesh Tarp
Wireless Remote Control
Battery Charger
Upgrade to Spreader/Barn Doors
Aluminum Wheels
Color Options
Contact Local Dealer For More Options



Size	GVWR	Curb Weight	Payload	Bed Length	Bed Width
6' x 10'	7000	1820	5180	120"	71.5"
6' x 10'	9900	1940	7960	120"	71.5"

HD LOW PROFILE

Dump Trailer



Gooseneck Models Include HD I-Beam Gooseneck and Dual 12K Jacks

FEATURES

Radial Tires HD Set-Back Jack Adjustable Coupler **HD Slipper Spring Axles** Easy Lube Hubs All-Wheel Brakes

Sealed Brake Connections

Welded Tubular Steel Main Frame

Reinforced Combo Barn Door Spreader Gate with Cambar

HD Ramps (Stored Underneath Bed)

Integrated Side Body Stiffening System

Underbody Secure Tool Storage

10-Gauge Floor

Side Steps

Spare Tire Carrier

Board Holders

Stabilizer Jack Receivers (Jacks Optional)

(5) D-Rings

Stake Pockets

Tongue Mounted HD Control Box with Key Lock

Bead Blasted, Iron Phosphate Washed Powder Coat Finish

Integrated Tarp Mount

Tarp Kit (Installed)

7-Way RV-Style Electrical Plug

EverLink™ Wiring Harness

Deep Cycle Marine Grade Battery

Battery Charger, 110V

All LED Lighting





OPTIONS

4" Drop Axle HD 12K Jack HD I-Beam Gooseneck w/Dual HD 12K 7-Gauge Floor Rear Trailer Support Jacks Wireless Remote Control Aluminum Wheels Color Upgrades **Contact Local Dealer For More Options**



The **DUAL RAM** hydraulic lift system is a simple and budget friendly design. This hoist is proven, time-tested, and has been considered the traditional dump trailer for many years. The two cylinders under the bed work simultaneously to elevate the bed. This is a power-up and power-down application, providing a quick cycle time.

Size	GVWR	Curb Weight	Payload	Bed Length	Bed Width
7′ x 12′	12000	3240	8760	144"	82"
7′ x 12′	14000	3460	10540	144"	82"
7′ x 14′	14000	3600	10400	168"	82"
7′ x 16′	14000	3960	10040	192"	82"



The **SCISSOR** hydraulic lift system contains a hydraulic cylinder within a hoist mounted to the underside of the trailer. This scissor hoist provides additional structural stability, increasing the rigidity between the dump bed and the dump frame. The scissor hoist provides the fastest cycle time of the different hoists, and the power-up and gravity-down reduces battery power and provides more cycles per charge.

Rapidly growing in popularity through proven performance, the **TELESCOPIC** hydraulic lift system provides the best mechanical advantage when lifting a load. Having the cylinder mounted upright on the front of the bed ensures that your entire load is behind your lifting point, and the force being applied to lifting the load is directed vertically to eliminate additional stress to the frame and pivot points.

Size	GVWR	Curb Weight	Payload	Bed Length	Bed Width
7′ x 12′	12000	3400	8600	144"	82"
7' x 12'	14000	3620	10380	144"	82"
7′ x 14′	14000	3800	10200	168"	82"
7' x 16'	14000	4160	9840	192"	82"
7' x 14'	16000	4040	11960	168"	82"
7' x 16'	16000	4360	11640	192"	82"

Size	GVWR	Curb Weight	Payload	Bed Length	Bed Width
7′ x 12′	12000	3240	8760	144"	82"
7′ x 12′	14000	3460	10540	144"	82"
7′ x 14′	14000	3600	10400	168"	82"
7′ x 16′	14000	4100	9900	192"	82"
7′ x 14′	16000	4540	11460	168"	82"
7′ x 16′	16000	5040	10960	192"	82"

More details available at sure-trac.com

HD LOW PROFILE W/4' SIDES

Dump Trailer



FEATURES

HD Slipper Spring Axles Easy Lube Hubs All-Wheel Brakes Sealed Brake Connections Adjustable 2-5/16 Coupler HD 12K Jack Welded Tubular Steel Main Frame 48" Sides with 5' Bulkhead Integrated Side Body Stiffening System Combo Barn Door Spreader Gate with Cambar Underbody Secure Tool Storage Spare Tire Carrier Side Steps 10-Gauge Floor Board Holders Stabilizer Jack Receivers (Jacks Optional)

HD Ramps (Stored Underneath Bed) Stake Pockets (5) 1/2" D-Rings

Bead Blasted, Iron Phosphate Washed Powder Coat Finish

Integrated Tarp Mount

Tarp Kit (Installed)

Deep Cycle Marine Grade Battery Battery Charger, 110V All LED Lighting

7-Way RV-Style Electrical Plug Power-Up, Gravity-Down Hydraulics

OPTIONS

HD Combo Doors

4" Drop Axles Wireless Remote Rear Trailer Support Jack Color Options



Contact Local Dealer For More Options					
Curb Weight	Payload				

Size	GVWR	Curb Weight	Payload	Bed Length	Bed Width
7' x 12' TELESCOPIC	14000	3500	10500	144"	82"
7' x 14' TELESCOPIC	14000	3750	10250	168"	82"
7' x 16' TELESCOPIC	14000	4250	9750	192"	82"
7' x 12' scissor	14000	3770	10230	144"	82"
7' x 14' scissor	14000	3950	10050	168"	82"
7' x 16' scissor	14000	4110	9890	192"	82"

More details available at sure-trac.com

HD LOW PROFILE TRI-AXLE

Dump Trailer



FEATURES

16" Radial Tires **HD Slipper Spring Axles** Easy Lube Hubs All-Wheel Brakes Sealed Brake Connections HD I-Beam Gooseneck Dual 12K HD Jacks Welded Tubular Steel Main Frame Underbody Secure Tool Storage HD Control Box with Key Lock Combo Barn Door Spreader Gate with Cambar Spare Tire Carrier Side Steps Integrated Side Body Stiffening System 10-Gauge Floor Ramps (Stored Underneath Bed) Stake Pockets (5) 5/8" D-Rings Stabilizer Jack Receivers (Jacks Optional)

Integrated Tarp Mount Tarp Kit (Installed) Bead Blasted, Iron Phosphate Washed Powder Coat Finish Deep Cycle Marine Grade Battery Battery Charger, 110V

EverLink™ Wiring Harness Telescopic Hoist Power-Up, Gravity-Down Hydraulics

7-Way RV-Style Electrical Plug

HD I-Beam Gooseneck and Dual 12K Jacks



Shown with 48" Sides

OPTIONS

4" Drop Axle 7-Gauge Floor Additional D-Rings Rear Trailer Support Jacks King Pin Coupler Color Options Contact Local Dealer For More Options



Size	GVWR	Curb Weight	Payload	Bed Length	Bed Width
7' x 16' TRI-AXLE	21000	5440	15560	192"	82"
7' x 16' TRI-AXLE (48" Sides)	21000	6530	14470	192"	82"

HD DECKOVER W/ FOLD-DOWN SIDES

Dump Trailer



FEATURES

HD 12K Jack

16" Radial Tires **HD Slipper Spring Axles** Easy Lube Hubs All-Wheel Brakes Sealed Brake Connections Adjustable Coupler HD 12K Jack 20" Fold-Down Sides Integrated Side Body Stiffening System 34" Deck Height 10-Gauge Floor Underbody Secure Tool Storage Reinforced Combo Barn Door Spreader Gate HD Ramps Stabilizer Jack Receivers (Jacks Optional) Tongue Mounted HD Control Box (5) 1/2" D-Rings Integrated Tarp Mount Tarp Kit (Installed) Bead Blasted, Iron Phosphate Washed

Powder Coat Finish

Battery Charger, 110V

All LED Lighting

Deep Cycle Marine Grade Battery

Power-Up, Gravity-Down Hydraulics

7-Way RV-Style Electrical Plug

EverLink™ Wiring Harness



OPTIONS

HD I-Beam Gooseneck 7-Gauge Floor Wireless Remote Rear Trailer Support Jacks Color Options **Contact Local Dealer For More Options**



Size	GVWR	Curb Weight	Payload	Bed Length	Bed Width
8′ x 14′	14000	4140	9860	168"	96"
8' x 16'	14000	4400	9600	192"	96"

More details available at sure-trac.com

HD TANDEM DUAL

Dump Trailer



16" Radial ST235 80R16 LRE, Gray Dually 10000 lb. Axles All-Wheel Brakes Sealed Brake Connections I-Beam Gooseneck Dual 12K HD Bolt-on Jacks 48" Tall Sides **Body Stiffeners** Rub Rail Down Side of Body Panels Rear Barn Doors with Cambar Integrated Tarp Mount Tarp Kit (Installed) Spare Tire Carrier Powder Coat Finish EverLink™ Wiring Harness 7-Way RV-Style Electrical Plug Deep Cycle Marine Grade Battery Battery Charger, 110V All LED Lighting 40-Degree Dump Angle

Power-Up, Gravity-Down Hydraulics



Dual 2-Speed Jacks Hydraulic Jacks 96" Ramps - Reinforced Fabricated Ramps Wireless Remote Control Additional D-Rings Color Options **Contact Local Dealer For More Options**




Size	GVWR	Curb Weight	Payload	Bed Length	Bed Width
8.5′ x 16′	25900	6900	19000	192"	96"
8.5′ x 18′	25900	7450	18450	216"	96"
8.5′ x 20′	25900	8000	17900	240"	96"

EQUIPMENT TRAILERS

Designed to optimize durability, payload capacity, and standard features, **SURE-TRAC** equipment trailers are proven to perform. Whether you are looking for a small HD trailer to transport a man lift, or a tandem axle trailer to haul a skid steer, we have you covered with our large selection of equipment trailers. Featuring Tilt-Beds, Low Profile Deck Height, Full-Width Ramps, and Drive-Over Fenders, we are sure to have the trailer that will meet any job application.

- IMPLEMENT
- FULL-WIDTH IMPLEMENT
- UNIVERSAL RAMP IMPLEMENT
- SKID STEER
- HD EQUIPMENT
- SINGLE AXLE TILT BED EQUIPMENT
- TILT BED EQUIPMENT









SURE-TRAC DIFFERENCE EQUIPMENT TRAILERS



Safely load equipment with full-width ramps.

Drive-Over Fenders

Full-width deck and drive-over fenders accommodate all equipment applications.



Raise and lower the ramps with less effort.



Enhance efficiency and save time and energy with a tilt bed.



Easily add to your trailer to securely store necessary accessories.
*Standard on 20K Models

IMPLEMENT

Equipment Trailer



FEATURES

Radial Tires HD Slipper Spring Axles (14K+) Easy Lube Hubs Sealed Brake Connections

C-Channel Full Wrap Tongue (10K - 16K Models) HD I-Beam Tongue and Frame (20K Models) Extended Tongue

HD Tube Bulkhead (NEW)

HD Reinforced Diamond Plate Fenders

2' Beavertail

3' Beavertail (20K Models)

HD 4" Channel Stand-Up Ramps

HD Mesh-Covered Spring-Assisted Ramps (20K) Spare Tire Carrier

(4) 1/2" D-Rings (10K and 14K Models) (4) 5/8" D-Rings (16K and 20K Models)

Stake Pockets and Rub Rail Bead Blasted, Iron Phosphate Washed

Powder Coat Finish Pressure Treated 2" x 6" Decking Rear Board Retainers

All LED Lighting EverLink™ Wiring Harness

HD 4" Channel Ramps

OPTIONS Gooseneck

Hydraulic Jack Fork Holders Color Options Additional Sizes Available **Contact Local Dealer For More Options**



Size	GVWR	Curb Weight	Payload	Deck Length (Flat Deck)	Deck Width
7' x 16' + 2'	9900	2750	7150	192"	82"
7' x 18' + 2'	9900	2950	6950	216"	82"
7' x 16' + 2'	14000	2870	11130	192"	82"
7' x 18' + 2'	14000	3195	10805	216"	82"
7' x 16' + 2'	16000	3520	12480	192"	82"
7' x 18' + 2'	16000	3700	12300	216"	82"

More details available at sure-trac.com

FULL WIDTH IMPLEMENT

Equipment Trailer



Radial Tires Adjustable Coupler HD Slipper Spring Axles (14K+)

Easy Lube Hubs

Sealed Brake Connections

C-Channel Full Wrap Tongue (10K, 14K and 16K Models)

Extended Tongue

HD Tube Bulkhead (NEW)

HD Reinforced Drive-Over Fenders

Treadplate Outriggers (10K - 16K Models) (NEW)

2' Beavertail

3' Beavertail (20K Models)

Slide-In 5' Fabricated Ramps (10K Models)

HD 4" Channel Stand-Up Ramps (14K and 16K Models) Spring-Assisted Ramps (14K+ Models)

Spare Tire Carrier

(4) 1/2" D-Rings (10K and 14K Models)

(4) 5/8" D-Rings (16K and 20K Models)

(2) Banjo Plates cut into Fabricated Beavertail

(10K - 16K Models)

Stake Pockets and Rub Rail

Bead Blasted, Iron Phosphate Washed

Powder Coat Finish

Pressure Treated 2" x 6" Decking

Rear Board Retainers

EverLink™ Wiring Harness



Fork Holders Oak Decking Hydraulic Jack

Color Options **Contact Local Dealer For More Options**



10K Model

Size	GVWR	Curb Weight	Payload	Deck Length (Flat Deck)	Deck Width
8.5' x 16' + 2'	9900	1782	8218	192"	102" Between Fenders - 82"
8.5' x 18' + 2'	9900	1980	8020	216"	102" Between Fenders - 82"
8.5' x 16' + 2'	14000	3035	10965	192"	102" Between Fenders - 82"
8.5' x 18' + 2'	14000	3135	10865	216"	102" Between Fenders - 82"
8.5' x 16' + 2'	16000	3575	12425	192"	102" Between Fenders - 82"
8.5' x 18' + 2'	16000	3785	12215	216"	102" Between Fenders - 82"

20K IMPLEMENT NEW!

Size	GVWR	Curb Weight	Payload	Deck Length (Flat Deck)	Deck Width
7' x 13' + 3'	20000	3900	16100	156"	82"
7' x 15' + 3'	20000	3990	16010	180"	82"
7' x 17' + 3'	20000	4420	15580	204"	82"



ADDITIONAL FEATURES ON 20K EQUIPMENTS

HD I-Beam Frame and Tongue HD 4" Channel, Mesh-Covered Ramps Adjustable 4-Bolt Pintle HD 12K Jack Drop-In Toolbox



I-Beam Tongue and Frame



20K FULL WIDTH IMPLEMENT

|--|

Size	GVWR	Curb Weight	Payload	Deck Length (Flat Deck)	Deck Width
7' x 13' + 3'	20000	4140	15860	156"	102" Between Fenders - 82*
7' x 15' + 3'	20000	4600	15400	180"	102" Between Fenders - 82"
7′ x 17′ + 3′	20000	5060	14940	204"	102" Between Fenders - 82*

More details available at sure-trac.com

UNIVERSAL RAMP IMPLEMENT

Equipment Trailer



FEATURES

Radial Tires

Adj. 4-Bolt Pintle and HD 12K Jack (16K Models)

HD Slipper Spring Axles

Easy Lube Hubs

Sealed Brake Connections

C-Channel Full Wrap Tongue

Extended Tongue

HD Tube Bulkhead (NEW)

3' Cleated Beavertail

3' Universal Full Width Ramps

Spring-Assisted Ramps

HD Reinforced Diamond Plate Fenders

Stake Pockets and Rub Rail

(4) 1/2" D-Rings (14K Models)

(4) 5/8" D-Rings (16K Models)

Spare Tire Carrier Bead Blasted, Iron Phosphate Washed

Powder Coat Finish

Pressure Treated 2" x 6" Decking

Rear Board Retainers

All LED Lighting

EverLink™ Wiring Harness



OPTIONS

HD 12K Jack Hydraulic Jack Drop-In A-Frame Toolbox

Oak Decking

Color Options

Contact Local Dealer For More Options



Size	GVWR	Curb Weight	Payload	Deck Length (Flat Deck)	Deck Width
7′ x 15′ + 3′	14000	2970	11030	180"	82"
7' x 17' + 3'	14000	3030	10970	204"	82"
7′ x 15′ + 3′	16000	3475	12525	180"	82"
7' x 17' + 3'	16000	3535	12465	204"	82"

SKID STEER

Equipment Trailer



FEATURES

Radial Tires Eye-to-Eye Spring Axles (10K GVWR) HD Slipper Spring Axles (14K GVWR) 7K Set-Back Jack Easy Lube Hubs Sealed Brake Connections C-Channel Tonque HD Reinforced Diamond Plate Fenders HD 4" Channel Stand-Up Ramps Spring-Assisted Ramps

(4) 1/2" D-Rings (10K and 14K Models) Spare Tire Carrier Powder Coat Finish Pressure Treated 2" x 6" Decking

Rear Board Retainers EverLink™ Wiring Harness All LED Lighting

Stake Pockets and Rub Rail



OPTIONS

Additional D-Rings Fork Holders Upgrade Decking to Oak or Steel Drop-In A-Frame Toolbox Color Options Additional Sizes Available **Contact Local Dealer For More Options**



Size	GVWR	Curb Weight	Payload	Deck Length	Deck Width
7′ x 16′	9900	2600	7300	192"	79.25"
7' x 18'	9900	2700	7200	216"	79.25"
7′ x 20′	9900	3300	6600	240"	79.25"
7' x 16'	14000	2920	11080	192"	79.25"
7′ x 18′	14000	2955	11045	216"	79.25"
7′ x 20′	14000	3520	10480	240"	79.25"

More details available at sure-trac.com

HD EQUIPMENT

Equipment Trailer



FEATURES

Adjustable 2-5/16" Coupler (14K Models) 4-Bolt Adjustable Pintle (16K Models)

HD 12K Jack

HD Slipper Spring Axles

Easy Lube Hubs

HD Mesh-Covered 4" Channel Stand-Up Ramps

Heavy 3" x 3" Tube Top Rail for Structural Rigidity 3" x 2" Tube Uprights

Tread Plate Fenders

2' Beavertail

(4) 1/2" D-Rings (14K Models)

(4) 5/8" D-Rings (16K Models)

Spare Tire Carrier

Stake Pockets

Spring-Assisted Ramps

Bead Blasted, Iron Phosphate Washed

Powder Coat Finish

Pressure Treated 2" x 6" Decking

Front and Rear Board Retainers

Wiring Enclosed In Tubular Steel

All LED Lighting

Everlink™ Wiring Harness

OPTIONS

HD Contractors Gate Additional D-Rings Drop-In A-Frame Toolbox Landscape Basket Mesh Sides

Aluminum Wheels

Color Options **Contact Local Dealer For More Options**



HD Mesh-Covered Ramps

Size	GVWR	Curb Weight	Payload	Deck Length (Flat Deck)	Deck Width
7' x 16' + 2'	14000	3150	10850	192"	82"
7' x 18' + 2'	14000	3400	10600	216"	82"
7' x 20' + 2'	14000	3440	10560	240"	82"
7' x 16' + 2'	16000	3550	12450	192"	82"
7' x 18' + 2'	16000	4100	11900	216"	82"
7' x 20' + 2'	16000	4210	11790	240"	82"

SINGLE AXLE TILT BED

Equipment Trailer



12' 10K Model Shown

FEATURES

Radial Tires Adjustable 2-5/16" Coupler 7K Drop Leg Jack Torsion Axle (22.5 Deg. Up) Easy Lube Hubs Tube Full Wrap Tongue Tube Construction HD Diamond Plate Knife Edge Tail HD Reinforced Diamond Plate Fenders (4) 1/2" D-Rings Stake Pockets and Rub Rail A-Frame Toolbox Powder Coat Finish Pressure Treated 2" x 6" Decking Rear Board Retainers

Cushion Cylinder

All LED Lighting

Everlink™ Wiring Harness



OPTIONS

Surge Brakes Additional D-Rings Hydraulic Stop Valve Aluminum Wheels Color Options

Contact Local Dealer For More Options



Size	GVWR	Curb Weight	Payload	Deck Length (Tilt Deck)	Deck Width
5′ x 10′	6000	1360	4640	128.5"	62"
6.5′ x 12′	7800	1900	5900	152.5"	78"
6.5' x 12' + 4'	7800	2100	5700	152.5"	78"
6.5′ x 12′	9900	2200	7700	152.5"	78"
6.5' x 12' + 4'	9900	2400	7500	152.5"	78"

More details available at sure-trac.com

TILT BED EQUIPMENT

Equipment Trailer



FEATURES

Radial Tires 4" Drop Axles HD Slipper Spring Axles (14K and 16K GVWR) Easy Lube Hubs Sealed Brake Connections C-Channel Full Wrap Tongue Extended Tongue Nested Frame Tapered Entry for 82" Loading Clearance HD Diamond Plate Knife Edge Tail HD Tube Bulkhead (NEW) HD Reinforced Diamond Plate Fenders (4) 1/2" D-Rings (10K and 14K Models) (4) 5/8" D-Rings (16K Models) Stake Pockets and Rub Rail Spare Tire Carrier Powder Coat Finish Pressure Treated 2" x 6" Decking Rear Board Retainers 7-Way RV-Style Electrical Plug

EverLink™ Wiring Harness Cushion Cylinder All LED Lighting 11.5-Degree Tilt Angle



OPTIONS

Drop-In A-Frame Toolbox HD 12K Jack Additional D-Rings Oak Decking Electric Hydraulic Power Tilt Color Options **Contact Local Dealer For More Options**



Size	GVWR	Curb Weight	Payload	Deck Length (Tilt Deck)	Deck Width
7′ x 18′	9900	3120	6780	222"	82"
7' x 18' + 4'	9900	3430	6470	222"	82"
7′ x 18′	14000	3320	10680	222"	82"
7' x 18' + 4'	14000	3730	10270	222"	82"
7′ x 18′	16000	4020	11980	222"	82"
7′ x 18′ + 4′	16000	4430	11570	222"	82"

DECKOVER TRAILERS

SURE-TRAC Deckover Trailers are built to perform a lifetime of rugged service. Featuring Cross-Trac™ bracing to stabilize the trailer, even under the most extreme loads, and pierced frames for lower deck heights, these commercial-grade deckovers are ready to work as hard as you do. Features like Self-Cleaning Beavertails, HD D-Rings, Chain Spools, and Side Steps are all included to save you time and money. With the largest variety of options available, Sure-Trac makes it easy for you to find the right trailer to meet your needs.

- SD FLATBED
- SD BEAVERTAIL
- HD LOW PROFILE BEAVERTAIL
- HD LOW PROFILE TILT
- HD LOW PROFILE W/ HYDRAULIC BEAVERTAIL
- AIR BRAKE
- LOW PROFILE FLATBED









SURE-TRAC DIFFERENCE DECKOVER TRAILERS



Provides lower deck height for easy access, and creates a safer loading angle. *HD Models Only

Hydraulic Beavertail

10' Beavertail provides optimal loading level, and full width makes loading safe and convenient.

Power Tilt Deck

Optimal load angle and no ramps to make loading a breeze.



Air Brake Deckovers feature 40,000 lb. payload for pavers and other industrial equipment.



Provides ultimate stability to reduce sway and provide safe towing.

SD FLATBED

Deckover Trailer





Radial Tires Adjustable 2-5/16" Ball HD 12K Jack **HD Slipper Spring Axles** Sealed Brake Connections Easy Lube Hubs HD Tube Bulkhead

Multi-Position Spare Tire Carrier (BP Only) (6) 5/8" D-Rings

HD Stake Pockets and Rub Rail Powder Coat Finish Treated Decking

All LED Lighting Everlink™ Wiring Harness **OPTIONS**

Gooseneck Slide-In Ramps Oak Decking Color Options **Contact Local Dealer For More Options**



Size	GVWR	Curb Weight	Payload	Deck Length	Deck Height
8.5' x 18' Bumper Pull	15000	2685	12315	216"	36"
8.5' x 20' Bumper Pull	15000	3070	11930	240"	36"
8.5' x 22' Bumper Pull	15000	3457	11543	264"	36"
8.5' x 18' Gooseneck	15000	3485	11515	216"	36"
8.5' x 20' Gooseneck	15000	3870	11130	240"	36"
8.5' x 22' Gooseneck	15000	4257	10743	264"	36"

More details available at sure-trac.com

SD BEAVERTAIL

Deckover Trailer



FEATURES

Adjustable 2-5/16" Ball HD 12K Jack **HD Slipper Spring Axles**

Sealed Brake Connections Easy Lube Hubs HD Tube Bulkhead

Multi-Position Spare Tire Carrier (BP Only) (8) 5/8" D-Rings

HD Stake Pockets and Rub Rail HD 4" Channel Stand-Up Ramps Powder Coat Finish Treated Decking

All LED Lighting Everlink™ Wiring Harness OPTIONS Gooseneck

Additional D-Rings Oak Decking Color Options

Contact Local Dealer For More Options



Size	GVWR	Curb Weight	Payload	Deck Length (Flat Deck)	Deck Height
8.5' x 18' + 4'	15000	3130	11870	216"	36"
8.5' x 20' + 4'	15000	3475	11525	240"	36"
8.5' x 22' + 4'	15000	3825	11175	264"	36"
8.5' x 18' + 4'	15000	3930	11070	216"	36"
8.5' x 20' + 4'	15000	4275	10725	240"	36"
8.5' x 22' + 4'	15000	4625	10375	264"	36"

HD LOW PROFILE BEAVERTAIL BUMPER PULL Deckover Trailer



FEATURES

Radial Tires **HD Slipper Spring Axles** Easy Lube Hubs (15K and 17.6K) Oil Filled Hubs (22.5K+) Sealed Brake Connections Adjustable Pintle Hitch HD 12K Jack Pierced Frame (Low Profile) HD Bulkhead (10) 5/8" D-Rings HD Stake Pockets and Rub Rail Chain Spools Spring-Assist Flip-Over Ramps Side Steps Spare Tire Carrier Powder Coat Finish 2" x 6" Pressure Treated Decking All LED Lighting Everlink™ Wiring Harness



OPTIONS

Axle Upgrades

Hydraulic Jack
Midship Turn Signals
Additional D-Rings
Oak Deck
Color Options
Additional Sizes Available
Contact Local Dealer For More Options



Size	GVWR	Curb Weight	Payload	Deck Length (Flat Deck)	Deck Height
8.5' x 20' + 5'	15000	4640	10360	240"	32"
8.5' x 20' + 5'	17600	4740	12860	240"	32"
8.5' x 20' + 5'	22500	5540	16960	240"	32"
8.5' x 20' + 5'	25900	5840	20060	240"	32"
8.5' x 20' + 5'	32000	6210	25790	240"	32"

More details available at sure-trac.com

HD LOW PROFILE BEAVERTAIL GOOSENECK Deckover Trailer



FEATURES

Radial Tires
HD Slipper Spring Axles
Easy Lube Hubs (15K and 17.6K)
Oil Filled Hubs (22.5K+)
Sealed Brake Connections
HD I-Beam Gooseneck
Dual HD 12K Jacks with Toolbox
Pierced Frame (Low Profile)
HD Bulkhead
(10) 5/8° D-Rings
HD Stake Pockets and Rub Rail
Chain Spools

Spring-Assist Flip Over Ramps Side Steps Spare Tire Carrier Powder Coat Finish 2" x 6" Pressure Treated Deckii

2" x 6" Pressure Treated Decking All LED Lighting Everlink™ Wiring Harness



OPTIONS

Axle Upgrades
Hydraulic Jacks
Midship Turn Signals
Additional D-Rings
Oak Deck
Color Options
Additional Sizes Available
Contact Local Dealer For More Options



Size	GVWR	Curb Weight	Payload	Deck Length (Flat Deck)	Deck Height
8.5' x 20' + 5'	15000	4930	10070	240"	32"
8.5' x 20' + 5' Gooseneck	17600	5030	12570	240"	32"
8.5' x 20' + 5' Gooseneck	22500	5800	16700	240"	32"
8.5' x 20' + 5' Gooseneck	25900	6100	19800	240"	32"
8.5' x 20' + 5'	30000	6520	23480	240"	32"

HD LOW PROFILE POWER TILT

Deckover Trailer



FEATURES

Adjustable Pintle Hitch HD 12K Jack **HD Slipper Spring Axles** Easy Lube Hubs Sealed Brake Connections HD Bulkhead (6) 5/8" D-Rings HD Stake Pockets and Rub Rail Chain Spools Side Step Spare Tire Carrier Tongue Mounted HD Control Box Powder Coat Finish Deep Cycle Battery Battery Charger, 110V Treated Decking All LED Lighting Everlink™ Wiring Harness **Dual Hydraulics** 15-Degree Loading Angle



OPTIONS

Gooseneck Winch Track Oak Decking Wireless Remote Control Midship Turn Signals Hydraulic Jacks **Contact Local Dealer For More Options**



Size	GVWR	Curb Weight	Payload	Deck Length (Tilt Deck)	Deck Height
8.5' x 22' Bumper Pull Gooseneck	15000	4485 4775	10515 10225	264"	34"
8.5' x 22' + 4' Bumper Pull Gooseneck	15000	5170 5460	9830 9540	264"	34"
8.5' x 22' Bumper Pull Gooseneck	17600	4825 5115	12775 12485	264"	34"
8.5' x 22' + 4 Bumper Pull Gooseneck	17600	5370 5660	12230 11940	264"	34"

More details available at sure-trac.com

HD LOW PROFILE w/ HYDRAULIC BEAVERTAIL

Deckover Trailer



FEATURES

Radial Tires HD I-Beam Gooseneck Dual HD 12K Jacks with Toolbox Oil-Bath Axles (22.5K+) Sealed Brake Connections Pierced Frame (Low Profile) 6" C-Channel Outer Frame 3" C-Channel Cross Members HD Bulkhead (10) 5/8" D-Rings HD Stake Pockets and Rub Rail Chain Spools Side Steps Spare Tire Carrier Powder Coat Finish Treated Decking Deep Cycle Battery Battery Charger, 110V All LED Lighting Everlink™ Wiring Harness

HD 5" Bore Twin Lift Cylinders in Beavertail



OPTIONS

Wireless Remote Hydraulic Jacks Midship Turn Signals Additional D-Rings Color Options Additional Sizes Available **Contact Local Dealer For More Options**



Size	GVWR	Curb Weight	Payload	Deck Length (Including Beavertail)	Deck Height
8.5′ x 20′ + 10′	22500	6520	15980	360"	32"
8.5′ x 20′ + 10′	25900	6680	19220	360"	32"
8.5' x 20' + 10'	30000	7580	22420	360"	32"

AIR BRAKE

Deckover Trailer



FEATURES

215/75R18 LRH Tires 66K Pintle Eye Dual 50K 2-Speed Jacks Safety Chains (5/8" High Test) **Hutch Suspension** Oil-Bath Axles Hi-Tensile Steel Construction Full Pierced Beam Construction Steel Plated Tongue Fabricated Bulkhead Step-On Tongue (12) 1" D-Rings Lockable Toolbox In Tongue Spare Tire Carrier Cleated Wheel Covers 5' Bi-Directional, Fold-Flat Spring-Assisted Wood-Filled Ramps Powder Coat Finish 2" Nominal Oak Decking

Mud Flaps

All LED Lighting

Everlink™ Wiring Harness



OPTIONS

Air Ride Suspension
Fifth Wheel Attachment
Winch Packages
Ramp Options
Color Options
Contact Local Dealer For More Options



Size	GVWR	Curb Weight	Payload	Deck Length (Flat Deck)	Deck Height
8.5′ x 20′ +5′	49000	9450	39550	240"	34-1/4"
8.5' x 24' +5'	61000	11300	49700	288"	34-1/4"

More details available at sure-trac.com

LOW PROFILE FLATBED

Deckover Trailer



FEATURES

Adjustable 2-5/16" Coupler 7K Drop Leg Jack Eye-to-Eye Spring Axles Easy Lube Hubs Sealed Brake Connections HD Bulkhead (6) 1/2" D-Rings Stake Pockets and Rub Rail Multi-Position Spare Tire Carrier Diamond Plate Wheel Covers 8' Fabricated Slide In Steel Ramps Powder Coat Finish 32" Deck Height Pressure Treated 2" x 6" Decking EverLink™ Wiring Harness All LED Lighting



OPTIONS

Axle Upgrades
HD 12K Jack
Additional D-Rings
Mud Flaps
Upgrade Decking to Oak or Steel
Drop-In A-Frame Toolbox
Color Options
Contact Local Dealer For More Options



Size	GVWR	Curb Weight	Payload	Deck Length	Deck Height
8.5′ x 16′	9900	2645	7255	192"	32"
8.5′ x 18′	9900	2830	7070	216"	32"
8.5′ x 20′	9900	3015	6885	240"	32"

ENCLOSED TRAILERS

Sure-Trac enclosed trailers are built to be a lasting investment. All Pro Series models include industry-leading features, such as a One-Piece Aluminum Roof, Screw-less Exterior, Finished Interior, and Aluminum Wheels. With a large variety of models to choose from, you can be sure to find a model that matches your requirements. Whether you are moving your kid to college, taking your side-by-side to the trails, or running your own professional landscape business, you can be confident that your **Sure-Trac** enclosed trailer will deliver proven performance.

- PRO SERIES WEDGE CARGO
- PRO SERIES ROUND TOP CARGO
- MOTO PRO BULLNOSE AND WEDGE
- PRO SERIES WEDGE CAR HAULER
- PRO SERIES ROUND TOP CAR HAULER
- RACING PRO BULLNOSE CAR HAULER
- CONTRACTOR PRO BULLNOSE CARGO
- LANDSCAPE PRO BULLNOSE CARGO









SURE-TRAC DIFFERENCE ENCLOSED TRAILERS



Professional appearance and enhanced corrosion resistance.



Extra head room and loading height means more cargo capacity.



Unique method provides for a clean look to the exterior of your trailer, while providing the durability of a unit with screws.



Finished look that provides additional roof support and insulating value.



Independent suspension that provides a smoother ride and enhanced trailer rigidity.

PRO SERIES WEDGE CARGO

5' and 6' Wide | Enclosed Trailer



FEATURES

13.5" Ext. Wedge Depth Tube Frame and Tongue

16" On-Center Tube Wall Studs

24" On-Center C-Channel Floor Crossmembers

24" On-Center Tube Roof Bows

Zinc-Plated Set-Back Jack

4" Drop Spring Axles

Torsion Axles (TA)

Easy Lube Hubs 15" Radial Tires

3/8" Plywood Wall Liner w/Aluminum H-Trim

3/4" Engineered Wood Flooring

Thermo-Sheath® Ceiling Liner

(1) 12-Volt LED Dome Light w/ Switch

All LED Lights

Integrated Backup Lights on Tandem Models

.030 Smooth Aluminum Exterior

Screw-less Exterior

24" Stoneguard W/Top Trim

Seamless Aluminum Roof w/ 3" Top Trim

3" Rottom Trim

Aluminum Fenders

Rubberized Undercoating

Polyethylene Vapor Barrier

Flow-Through Scoop Vents Aluminum Door Holders

5' WIDE FEATURES

5' Interior Height Silver Wheels 2250 lb. Rated Ramp Door

6' WIDE FEATURES

6' Interior Height Aluminum Wheels 2250 lb. Rated Ramp Door 32" x 64" RV Side Door

Size	GVWR	Curb Weight	Payload	Rear Door Opening Width x Height	Interior Width
5′ x 8′	2990	850	2140	50" x 53.75"	57"
5′ x 10′	2990	1100	1890	50" x 53.75"	57"
6' x 10'	2990	1240	1750	62" x 66.75"	69"
6' x 12'	2990	1390	1600	62" x 66.75"	69"
TA 6' x 12'	7000	1880	5120	62" x 66.75"	69"

More details available at sure-trac.com

PRO SERIES WEDGE CARGO

Tandem Axle | Enclosed Trailer



FEATURES

18.5" Ext. Wedge Depth

Tube Frame and Tongue 16" On-Center Tube Wall Studs

16" On-Center C-Channel Floor Crossmembers

24" On-Center Tube Roof Bows

Set-Back Jack

Torsion Axles All Wheel Brakes

Radial Tires on Aluminum Wheels

3/8" Plywood Wall Liner w/Aluminum H-Trim 3/4" Engineered Wood Flooring

Thermo-Sheath® Ceiling Liner

(2) 12-Volt LED Dome Lights w/Switch All LED Lights w/ Integrated Backup Lights

.030 Smooth (Screw-less) Aluminum Exterior

24" Stoneguard w/Top Trim

Seamless Aluminum Roof w/ 3" Top Trim 3" Bottom Trim

Aluminum Fenders

Rubberized Undercoating Polyethylene Vapor Barrier

Flow-Through Scoop Vents

32" x 70" RV Side Door w/Aluminum Door Holder

2250 lb. Ramp Door w/Wood Flap (7' Wide) 4100 lb. Ramp Door w/Wood Flap (8.5' Wide)



OPTIONS

Also available in 14K and 16K models Barn Doors

Electrical Options

Color Options

Additional Sizes Available

Contact Local Dealer For More Options



Size	GVWR	Curb Weight	Payload	Rear Door Opening Width x Height	Interior Width
7' Wide 12' 14' 16' 18'	7000	1900 2040 2120 2220	5100 4960 4880 4780	74" x 72.50"	81"
7' Wide 12' 14' 16' 18'	9900	2150 2290 2400 2550	7750 7610 7500 7350	74" x 72.50"	81"
8.5' Wide 16' 18' 20'	7000	2880 3260 3610	4120 3740 3390	90" x 72.50"	97" Between Fenders - 80.5"
8.5' Wide 16' 18' 20' 24'	9900	3350 3430 3760 4420	6550 6470 6140 5480	90" x 72.50"	97" Between Fenders - 80.5"

PRO SERIES ROUND TOP CARGO

Enclosed Trailer



FEATURES

Tube Frame and Tongue 16" On-Center Tube Wall Studs 16" On-Center C-Channel Floor Crossmembers 24" On-Center Tube Roof Bows Set-Back Jack

Torsion Axles

All Wheel Brakes

Radial Tires on Aluminum Wheels 3/8" Plywood Wall Liner w/Aluminum H-Trim

3/4" Engineered Wood Flooring

Thermo-Sheath® Ceiling Liner

(2) 12-Volt LED Dome Lights w/Switch

All LED Lights w/ Integrated Backup Lights .030 Smooth (Screw-less) Aluminum Exterior

24" Stonequard w/Top Trim

Seamless Aluminum Roof w/ 3" Top Trim

3" Bottom Trim

Aluminum Fenders Rubberized Undercoating Polyethylene Vapor Barrier

Flow-Through Scoop Vents

32"x70" RV Side Door w/Aluminum Door Holder

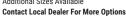
2250 lb. Ramp Door w/Wood Flap (7' Wide)

4100 lb. Ramp Door w/Wood Flap (8.5' Wide)



OPTIONS

Also available in 14K and 16K models Barn Doors **Electrical Options** Color Options Additional Sizes Available





Size	GVWR	Curb Weight	Payload	Rear Door Opening Width x Height	Interior Width
7' Wide 12' 14' 16' 18'	7000	1900 2040 2120 2220	5100 4960 4880 4780	74" x 72.50"	81"
7' Wide 12' 14' 16' 18'	9900	2170 2290 2400 2470	7730 7610 7500 7430	74" x 72.50"	81"
8.5' Wide 16' 18' 20'	7000	2960 3105 3330	4040 3895 3670	90" x 72.50"	97" Between Fenders - 80.5"
8.5' Wide 16' 18' 20' 24'	9900	3130 3355 3580 3980	6770 6545 6320 5920	90" x 72.50"	97" Between Fenders - 80.5"

More details available at sure-trac.com

MOTO PRO

Enclosed Trailer



Bullnose Model

Aluminum Polished Cast Corners. Chrome Front Corners, and Chrome Rear Hoop

FEATURES

6' 6" Interior Height Tube Frame and Tongue

16" On-Center Tube Wall Studs

16" On-Center C-Channel Floor Crossmembers

24" On-Center Tube Roof Bows

Set-Back Jack

Torsion Axle

15" Radial Tire

Aluminum Wheels

3/8" White Vinyl Covered Wall Liner

White Vinvl Covered Ceiling Liner

3/4" Engineered Wood Flooring

Recessed D-Rings (4 in SA, 8 in TA)

Wheel Chock (Shipped Loose) (1 in SA, 2 in TA)

(1) 12-Volt LED Dome Light, w/ wall switch (SA) (2) 12-Volt LED Dome Lights, w/ wall switch (TA) Flow-Through Scoop Vents

(4) Slimline LED Stop, Tail, Turn Tail Lights w/

Integrated Backup Lights

24" ATP Stone Guard w/ Top Trim

.030 Smooth (Screw-less) Aluminum Exterior

Seamless Aluminum Roof w/ 3" Top Trim

3" Bottom Trim



Wedge Model 24" Deep Wedge, Chrome Nose Cap and Corners, with Chrome Rear Hoop

Rubberized Undercoating Polyethylene Vapor Barrier 24" Bright Skirting along sides and rear 32" x 70" Side Door w/ Alumimum Door Holder 4" Wide Door Posts for max. opening width

2250 lb. Ramp Door 1/4" Turn Die-Cast Paddle Latches on Ramp Door Contact Local Dealer For More Options



Size	GVWR	Curb Weight	Payload	Rear Door Opening Width x Height	Interior Width
SA 6.5' x 10'	3500	1345	2155	70" x 72.50"	75"
SA 6.5' x 12'	3500	1505	1995	70" x 72.50"	75"
SA 7.5' x 12'	3500	1875	1625	81.75" x 72.50"	87" Between Fenders - 79"
TA 7.5' x 12'	7000	2035	4965	81.75" x 72.50"	87" Between Fenders - 79"
TA 7.5' x 14'	7000	2185	4815	81.75" x 72.50"	87" Between Fenders - 79"
TA 7.5' x 16'	7000	2270	4730	81.75" x 72.50"	87" Between Fenders - 79"
TA 7.5' x 18'	7000	2380	4620	81.75" x 72.50"	87" Between Fenders - 79"

PRO SERIES WEDGE CAR HAULER

Enclosed Trailer



18.5" Exterior Wedge Depth

Tube Frame and Tongue

Triple-Tube Tongue 16" On-Center Tube Wall Studs

16" On-Center C-Channel Floor Crossmembers

24" On-Center Tube Roof Bows

48" Beavertail (24" on 16' unit)

Set-Back Jack Torsion Axles

All Wheel Brakes

Radial Tires on Aluminum Wheels

3/8" Plywood Wall Liner w/Aluminum H-Trim

3/4" Engineered Wood Flooring

(4) 6K D-Rings

Thermo-Sheath® Ceiling Liner

(2) 12-Volt LED Dome Lights w/Wall Switch

All LED Lights

Integrated Backup Lights

.030 Smooth (Screw-less) Aluminum Exterior

24" Stoneguard w/Top Trim

Seamless Aluminum Roof w/ 3" Top Trim

3" Bottom Trim

Rubberized Undercoating

Polyethylene Vapor Barrier Flow-Through Scoop Vents

48" x 70" RV Side Door w/Aluminum Door Holder

Step Well

4100 lb. Rated HD Rear Ramp Door w/ Wood Flap



OPTIONS

Also available in 16K models Electrical Options

Color Options

Additional Sizes Available

Contact Local Dealer For More Options

		333	700	1	-
			Paris .	7	
3 7		0			No.
1	4/1	1	30		1
The same	3/1/				
3	100	-	(3)		
	10	-			
D. Dingo	The same	3-4	200	5/3	16
D-Rings					

Size	GVWR	Curb Weight	Payload	Rear Door Opening Width x Height	Interior Width
8.5' Wide 16' 18' 20'	7000	3135 3250 3425	3865 3750 3575	90" x 76.50"	97" Between Fenders - 80.5"
8.5' Wide 18' 20' 24' 28'	9900	3450 3600 3900 4650	6450 6300 6000 5250	90" x 76.50"	97" Between Fenders - 80.5"
8.5' Wide 20' 24' 28' 32'	14000	4330 4650 4975 5450	9670 9350 9025 8550	90" x 76.50"	97" Between Fenders - 80.5"

More details available at sure-trac.com

PRO SERIES ROUND TOP CAR HAULER

Enclosed Trailer



FEATURES

Tube Frame and Tongue Triple-Tube Tongue

16" On-Center Tube Wall Studs

16" On-Center C-Channel Floor Crossmembers

24" On-Center Tube Roof Bows

48" Beavertail (24" on 16' unit)

Set-Back Jack Torsion Axles

All Wheel Brakes

Radial Tires on Aluminum Wheels

3/8" Plywood Wall Liner w/Aluminum H-Trim

3/4" Engineered Wood Flooring

(4) 6K D-Rings

Thermo-Sheath® Ceiling Liner

(2) 12-Volt LED Dome Lights w/Wall Switch

All LED Lights

Integrated Backup Lights

.030 Smooth (Screw-less) Aluminum Exterior

24" Stoneguard w/Top Trim

Seamless Aluminum Roof w/ 3" Top Trim

3" Bottom Trim

Rubberized Undercoating

Polyethylene Vapor Barrier

Flow-Through Scoop Vents

48"x70" RV Side Door w/Aluminum Door Holder

4100 lb. Rated HD Rear Ramp Door w/

Wood Flap



6'6" Interior Height

Also available in 16K models

Electrical Options

Color Options

Additional Sizes Available

Contact Local Dealer For More Options



Size	GVWR	Curb Weight	Payload	Rear Door Opening Width x Height	Interior Width
8.5' Wide 16' 18' 20'	7000	3120 3250 3425	3880 3750 3575	90" x 76.50"	97" Between Fenders - 80.5"
8.5' Wide 18' 20' 24' 28'	9900	3450 3600 3900 4325	6450 6300 6000 5575	90" x 76.50"	97" Between Fenders - 80.5"
8.5' Wide 20' 24' 28' 32'	14000	4330 4650 4975 5450	9670 9350 9025 8550	90" x 76.50"	97" Between Fenders - 80.5"

RACING PRO BULLNOSE CAR HAULER

Enclosed Trailer





FEATURES

Tube Frame and Tongue 6" Extended Triple-Tube Tongue 16" On-Center Tube Wall Studs

16" On-Center C-Channel Floor Crossmembers

16" On-Center Tube Roof Bows 48" Beavertail (24" on 16' unit)

Adjustable 2-5/16" Coupler

7K Set-Back Jack

Torsion Axles with 12" Spread Individual Fender Flares

Radial Tires on Aluminum Wheels White Vinyl Walls and White Ceiling

(4) 6K D-Rings

3/4" Engineered Wood Flooring

(2) High Output Rectangular Dome Lights w/ 3-Way Switch

(4) Slimline LED Stop, Tail, Turn Tail Lights Integrated Backup Lights

.030 Smooth (Screw-less) Aluminum Exterior 24" Stoneguard w/Top Trim

Seamless Aluminum Roof w/ 3" Top Trim 12" Rear Spoiler with Light Package 3" Bottom Trim

Rubberized Undercoating Polyethylene Vapor Barrier

Flow-Through Scoop Vents

48" x 70" RV Side Door w/Aluminum Door Holder Step Well

4" Wide Door Posts for max. opening width 4100 lb. Rated HD Rear Ramp Door w/ Nu-Poly Flap

1/4 Turn Die-Cast Paddle Latches

OPTIONS

Color Options
Additional Sizes Available
Contact Local Dealer For More Options

DELUXE MODEL

Rubber Treadplate Flooring

Upper and Lower Front Cabinets with Countertop
(Cabinet Color to Match Exterior of Trailer)

(4) High Output Rectangular Dome Lights 36" Aluminum Pull-Out Step

Additional Marker Lights on side, and (3) Amber LED Eyebrow Lights

Battery and Trickle Charger

Contact Local Dealer For More Options

A			- //-
	-	0 000	









Size	GVWR	Curb Weight	Payload	Rear Door Opening Width x Height	Interior Width
8.5' Wide 18' 20' 24' 28'	9900	4900 5100 5440 6360	5000 4800 4460 3540	92" x 82.50"	97" Between Fenders - 80.5"
8.5' Wide 20' 24' 28' 32'	14000	5440 5640 5960 6880	8560 8360 8040 7120	92" x 82.50"	97" Between Fenders - 80.5"

CONTRACTOR PRO BULLNOSE CARGO

Enclosed Trailer



Shown with Optional Tool Crib. Ladder Racks. Front Ladder, Platform, and Barn Doors

FEATURES

6'6" Interior Height 6" x 2" Tube Frame and Tongue 6" Extended Tongue Tri-Tongue on 8.5' Wides 16" On-Center Tube Wall Studs 12" On-Center C-Channel Floor Crossmembers 16" On-Center Tube Roof Bows

Braced Walls Reinforced Wall Posts with 4" x 4" Gussets

9" x 14" Corner Gussets 2-5/16" Adjustable Coupler and 7K Set-Back Jack Torsion Axles

Radial Tires on Aluminum Wheels (up to 14K) 3/8" Plywood Wall Liner w/Aluminum H-Trim 3/4" Engineered Wood Flooring

Thermo-Sheath® Ceiling Liner Flat Front Full Width Interior Wall (2) 12-Volt LED Dome Lights w/ (2) 3-Way Wall Switches

All LED Lights w/ Integrated Backup Lights .030 Smooth (Screw-less) Aluminum Exterior 24" Stoneguard W/Top Trim Seamless Aluminum Roof w/ 3" Top Trim

3" Bottom Trim



6'6" Interior Height

Rubberized Undercoating Polyethylene Vapor Barrier Flow-Through Scoop Vents 32" x 70" RV Side Door w/Barlock Add-On HD Ramp Door with Integrated Transition or Double Rear Barn Doors w/Cam Bar 4100 lb. Ramp Door Aluminum Door Holders on Side Door and Rear

Double Doors



Size	GVWR	Curb Weight	Payload	Rear Door Opening Width x Height	Interior Width
8.5′ x 16′	9900	3450	6450	90" x 72.5"	97" Between Fenders - 80.5"
8.5′ x 18′	9900	3600	6300	90" x 72.5"	97" Between Fenders - 80.5"
8.5′ x 20′	9900	3750	6450	90" x 72.5"	97" Between Fenders - 80.5"
8.5′ x 16′	14000	3600	10400	90" x 72.5"	97" Between Fenders - 80.5"
8.5′ x 18′	14000	3750	10250	90" x 72.5"	97" Between Fenders - 80.5"
8.5′ x 20′	14000	4080	9920	90" x 72.5"	97" Between Fenders - 80.5"

More details available at sure-trac.com

LANDSCAPE PRO ROUND TOP CARGO

Enclosed Trailer



FEATURES

Tube Frame and Tongue 6" Extended Tongue

16" On-Center Tube Wall Studs

12" On-Center C-Channel Floor Crossmembers 16" On-Center Tube Roof Bows

2-5/16" Adjustable Coupler and 7K Set-Back Jack

(1) HD 24" Deep Wood Shelf

48" Posts w/(3) TB-01 Gridiron Trimmer Brackets Torsion Axles

Radial Tires on Aluminum Wheels (up to 14K) 3/8" Plywood Wall Liner w/ Aluminum H-Trim

3/4" Pressure Treated Plywood Floor

3/4" x 11" Plywood Kickpanel Thermo-Sheath® Ceiling Liner

Flat Front Full Width Interior Wall (2) LED Dome Lights / (2) 3-Way Switches All LED Lights w/ Integrated Backup Lights .030 Smooth (Screw-less) Aluminum Exterior

24" Stoneguard W/Top Trim Seamless Aluminum Roof w/ 3" Top Trim

3" Bottom Trim Rubberized Undercoating Polyethylene Vapor Barrier

Flow-Through Scoop Vents (2) Non-Powered Roof Vents 32" x 70" RV Side Door w/Barlock Add-On Super Duty 8250 lb. Ramp Door with Integrated

Transition Aluminum Door Holders on Side Door 6'6" Interior Height



OPTIONS

Hitch and Jack Options Frame and Wall Options Axle Options Wheel/Tire Upgrades Door Options Exterior Options Concession Packages

Additional Sizes Available Contact Local Dealer For More Options



Size	GVWR	Curb Weight	Payload	Rear Door Opening Width x Height	Interior Width
8.5′ x 18′	9900	3980	5920	90" x 72.5"	97" Between Fenders - 80.5"
8.5′ x 20′	9900	4205	5695	90" x 72.5"	97" Between Fenders - 80.5"
8.5′ x 24′	9900	4655	5245	90" x 72.5"	97" Between Fenders - 80.5"
8.5′ x 18′	14000	4150	9850	90" x 72.5"	97" Between Fenders - 80.5"
8.5′ x 20′	14000	4250	9750	90" x 72.5"	97" Between Fenders - 80.5"
8.5′ x 24′	14000	4650	9350	90" x 72.5"	97" Between Fenders - 80.5"




We live and work in Indiana, the heart of farm country and the center of American manufacturing. Here, values matter.

We started making trailers with the idea to offer quality products with great service and to deal fairly with all people, including our suppliers, employees, community, and customers. Our purpose is to create opportunities for people to make their lives better and to leave a legacy of positive change.

A GOOD CHARACTER
A STRONG WORK ETHIC
A SERVICE MINDSET
ACCOUNTABILITY
A DRIVE TO IMPROVE

Living these values, we have become one of the best professional trailer manufacturers in North America. Dealer support has rewarded us with 16 years of continuous growth; for that, we are truly grateful. We look forward to serving you for many years to come!

Thank You!





"Without this trailer we wouldn't be able to do what we do each and every single day. Just as the manufacturer helps us out by making a solid product, we can help others out by providing a very valuable service! And at the end of the day that's what matters; helping others and making a difference by serving our community!"
- @thelawncarelifeinmowssouri







SMART-CONFIDENT-PROVEN

fin sure-trac.com

This document is provided for informational purposes only. Pictures, illustrations, and text may include options and accessories not available at all times or as standard equipment. Contact your local dealer for exact specifications. All trademarks, service marks, trade names, trade dress, product names and logos appearing in this document are the property of their respective owners. Novae Corp® and Sure-Trac® are registered trademarks of Novae Corp. All rights reserved. © 2020 Novae Corp®



Authorized Sure-Trac Trailer Dealer